A TEACHING RESOURCE FROM



©2016 Copyright by Remedia Publications, Inc. All Rights Reserved.

The purchase of this product entitles the individual teacher to reproduce copies for classroom use. The reproduction of any part for an entire school or school system is strictly prohibited. Copying any part of this product and placing it on the Internet is strictly prohibited, including personal and classroom websites. Doing so is a violation of the Digital Millennium Copyright Act (DMCA).

To find more products like this, visit:

Remedia's Store

Remedia Publications, Inc. 7900 East Greenway Road | Suite 110 | Scottsdale, AZ | 85260 1-800-826-4740 | CustomerService@RemPub.com



This product utilizes innovative strategies and proven methods to improve student learning. The product is based upon reliable research and effective practices that have been replicated in classrooms across the United States. Information regarding the Common Core State Standards this product meets is available at: www.rempub.com/standards.

Readability Scores


The Flesch-Kincaid Readability scale was used to ensure that all stories are at the desired reading level. Readability scales are useful as long as one realizes their limitations. Results are approximate guidelines only, with a minimum margin of error of (+ or –) 1.5 grade levels. In other words, a story measured at a second grade readability level could easily be suitable for both first and third graders. Another limitation is that two different readability scales can be applied to the same sample, yet yield widely varied results. In spite of the inexact nature of readability scales, we at Remedia use them because they measure word and sentence length, both valid predictors of readability. They also help us provide vocabulary-controlled materials in order to meet the special education needs of many of our valued clients. At the same time, we realize that these scales are not designed to measure every other factor affecting readability, such as sentence structure or appeal to the reader. We are also aware of the variance in standards and expectations set for each grade level. What is first grade material in one school may be second grade material in another. At Remedia, we strive to take all these factors into consideration as we develop and revise materials. We leave the rest in your capable hands. Regarding readability, you—and your students—will be the final judge.


Stars and Stripes Forever

The American flag came into being in 1777. The 13 red and white stripes are for the first colonies in the United States. There are 50 stars on the flag.

- The top edge of the flag is the **head**.
- The bottom edge of the flag is the **foot**.
- The area of the flag which waves in the breeze is the fly.
- The edge of this area is the fly end.
- The blue square containing the stars is called the **union**.
- The rope by which the flag is raised is called the **halyard**.
- The side of the flag to which the rope is attached is the **hoist**.

Label the parts of the flag.






Across Clues:

- 2. There are fifty _____ in our country.
- 5. The name of our _____ is America.
- 6. The colors of the American _____ are red, white, and blue.

Down Clues:

- 1. Many people _____ the flag on Flag Day.
- 3. We are all proud to be _____.
- 4. There are 50 _____ on the flag.

Write the three words that mean more than one.




Write the words in ABC order.

Find the secret word in the word search.

I am a color in the American Flag. What color am I?

Name_

The Fourth of July is a time to celebrate our country's birthday.



Across Clues:

- 3. We live in the _____ of America.
- 4. Many people have a _____ on this holiday.
- 5. We celebrate our _____ on this day.
- 6. There are a lot of _____ on the Fourth of July.

Write the two compound words.

Down Clues:

- 1. It is the _____ of the United States.
- 2. We won our _____ from England.

Thank You! For Downloading This File

FREE eBook

Join our e-mail list and receive a free eBook just for signing up. Plus you'll begin getting weekly discounts, monthly news, and more!

CLICK HERE

We value your feedback!

We want to hear from you. Your feedback is very valuable and helps us determine which products are most useful for your classroom. Plus, it helps you earn TpT credit (details below).

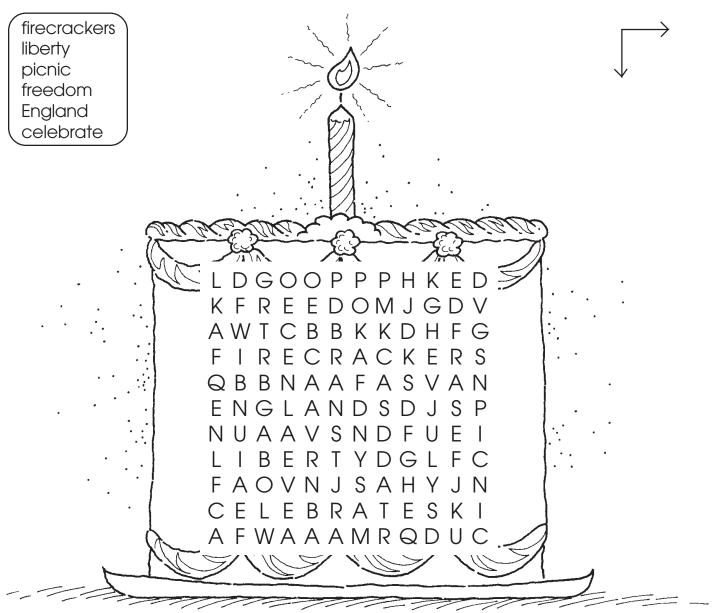
Get TpT Credit to Use on Future Purchases

Go to your My Purchases page (you may need to log in). Next to each purchase, you'll see a Provide Feedback button. Simply click it and you will be taken to a page where you can give a quick rating and leave a short comment for the product. Each time you give feedback, TpT gives you feedback credits that you can use to lower the cost of your future purchases.









Write the words in ABC order.

Find the secret word in the word search.

I am the seventh month of the year. What month am I?