Mother Day




By Mandy Gregory ~2012~ All Rights Reserved~

http://www.tips-for-teachers.com/ http://mandys-tips-4-teachers.blogspot.com/



Put glue here to glue the top and bottom part of the cupcake together



One copy per student on brown construction paper

Copy on red construction paper. Make enough copies so each student only gets I cherry below.

Make a copy of the two coupon pages on white copy paper. The "My Mother is the Sweetest"

coupon is the cover page for the book.

My Mother is
the Sweetest

This coupon is good for Melp With the Dishes

This coupon is good for

Cleaning My Room

This coupon is good for Taking Out The


This coupon is good for



This coupon is good for

Dreakfelt in Deal

Example



I made an example of the project. Since I was at home and did not have access to a copier it is on plan old white copier paper. Students could make it the same way and color the pages in if construction paper was not available.

My plan is to copy the pages on color copier paper EXCEPT for the coupons. The students can decorate and color in the coupons.

I will also hole punch different colors of construction paper for "sprinkles" for the top of the cupcake.


To attach the coupon book to the cupcake I simply used a stapler so the mother can tear off the coupons as needed.

Here is a picture of the final product:





Put glue here to glue the top and bottom part of the cupcake together



One copy per student on brown construction paper

Copy on red construction paper. Make enough copies so each student only gets I cherry below.

Make a copy of the two coupon pages on white copy paper. The "My Mother is the Sweetest" coupon is the cover page for the book.

My Grandmother is the Sweetest

This coupon is good for Help With the Dishes

This coupon is good for

Cleaning My Room

This coupon is good for Taking Out The

This coupon is good for



This coupon is good for

Dreakfelt in Deal



I hope you find this product helpful!

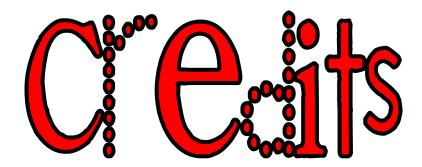
Please check out my other products at http://www.teacherspayteachers.com/Store/Amanda-Holland-Gregory.

Please let me know if you see any errors or mistakes that need to be fixed. I would love any feedback!

I need to give a special shout out to my wonderful editor! Thank you so much, Katie, for ALL of your help!

> Thank you! Mandy Gregory

http://www.tips-for-teachers.com/ http://mandys-tips-4-teachers.blogspot.com/ www.mandygregory.com/



Fonts

Fonts by Kevin and Amanda

http://www.kevinandamanda.com

http://www.kevinandamanda.com/fonts/freescrapbookfonts/annoying-kettle/

http://www.kevinandamanda.com/fonts/freescrapbookfonts/pass-the-chex/

http://www.kevinandamanda.com/fonts/freescrapbookfonts/elephants-in-cherry-trees/



http://www.etsy.com/people/kpmdoodles School Days Digital Clips Birthday Digital Clips

Fancy Dog Studios
Polka dots Digital Papers